CSUSB Graduate Programs

CSUSB Senate May 2017

CSUSB Strategic

The CSUSB Strategic Plan was developed over the 2014-2015 academic year.

Goal 1: Student Success

Goal 2: Faculty and Staff Success

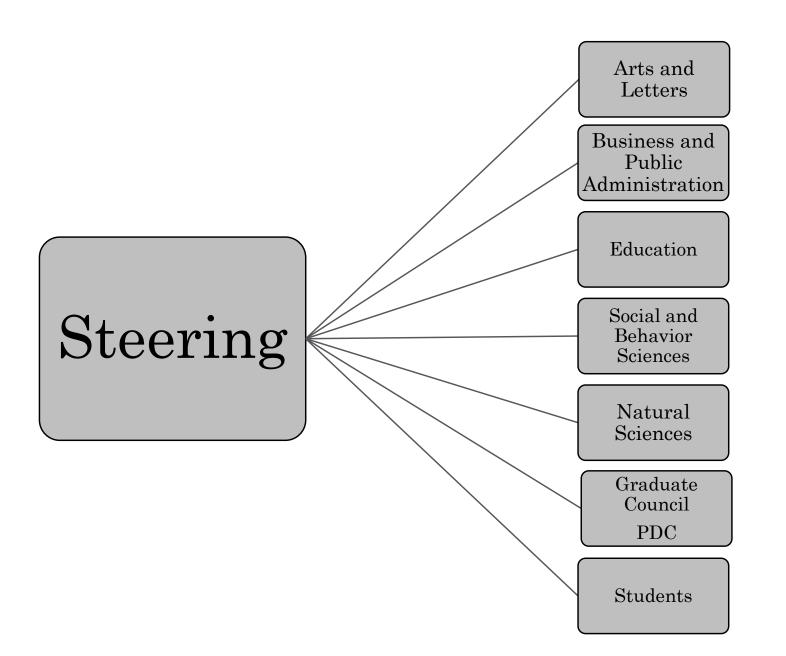
Goal 3: Resource Sustainability and Expansion


Goal 4: Community Engagement and Partnerships

Goal 5: Identify Goal

Goal 1, Objective 6

"To foster the success of graduate students, by June 2017, the campus will complete a program evaluation of graduate education at CSUSB. From 2017 through 2020, these recommendations will be implemented."



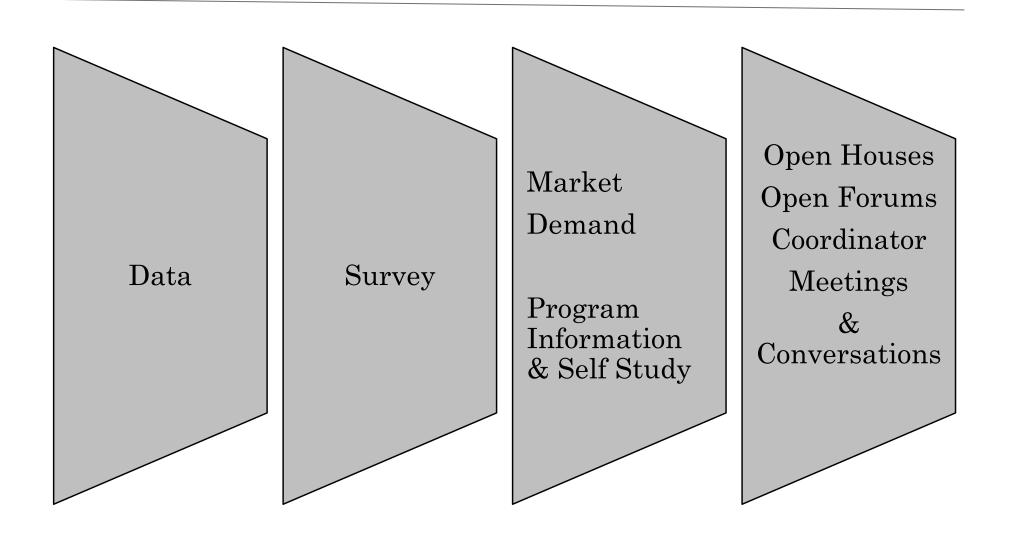



Strategic Analysis Web Page

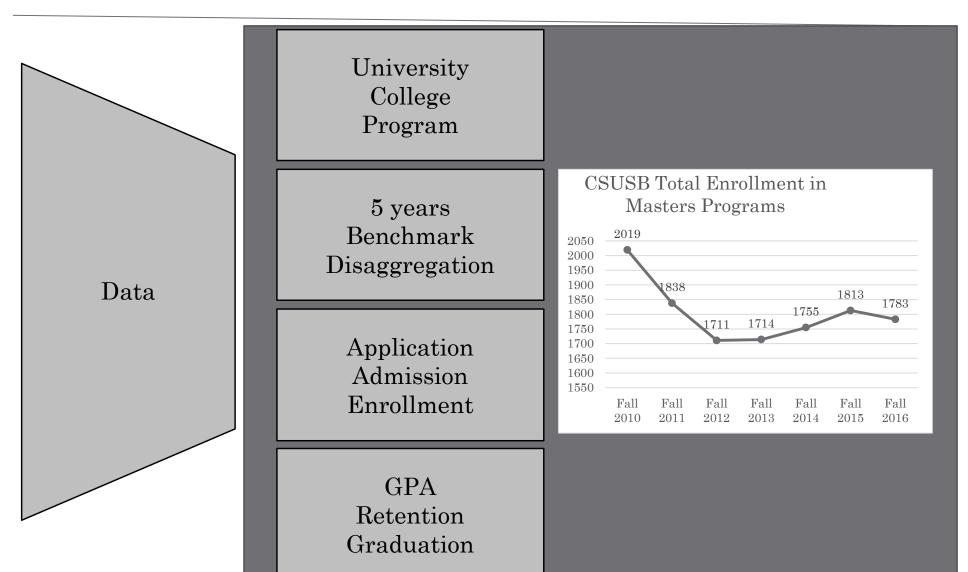
https://gradstudies.csusb.edu/strategicAnalysis/index.html

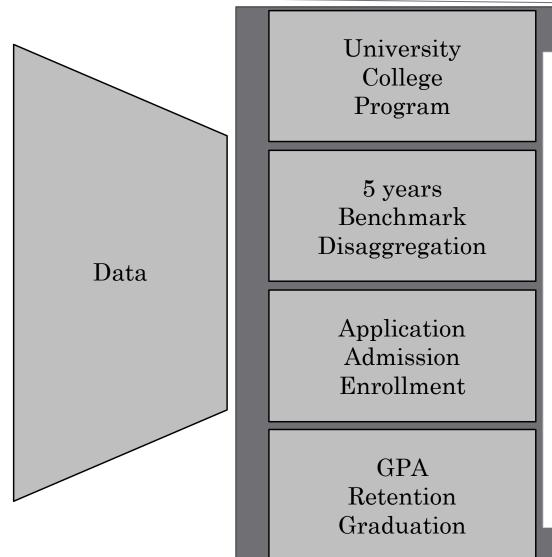


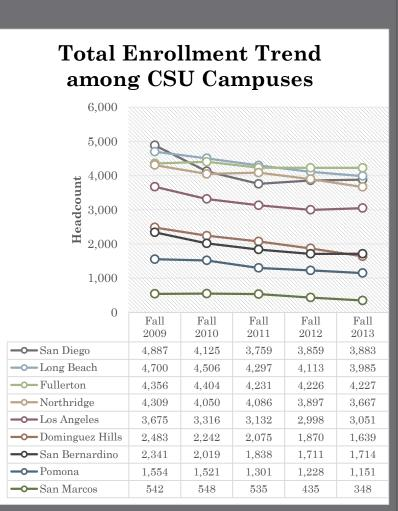
Member	College / Department			
Ahlam Muhtaseb (Professor)	Arts and Letters			
Wendy Smith (Professor)	Arts and Letters			
Jonathon Anderson (Professor and Chair)	Business and Public Administration			
Alexandru Roman (Associate Professor and Director)	Business and Public Administration			
Andrea Schoepfer (Associate Professor and Graduate Coordinator)	Social and Behavioral Sciences			
Laurie Smith (Professor, Chair and Director)	Social and Behavioral Sciences			
Monideepa Becerra (Assistant Professor and Graduate Coordinator)	Natural Sciences			
Tomasz Owerkowicz (Assistant Professor)	Natural Sciences			
Lynne Diaz-Rico (Professor, Chair Graduate Council and Graduate Coordinator)	Education			
Judith Sylva (Professor and Chair)	Education			
Teresa Dodd-Butera (Associate Professor and Graduate Coordinator)	Palm Desert Campus			
Francisca Beer (Interim Dean of Graduate Studies and Director)	Graduate Studies			
Shadia Adham (Graduate Student)	Graduate Student Representative			
Shelby Reeder (Administrative Support Coordinator)	Graduate Studies			

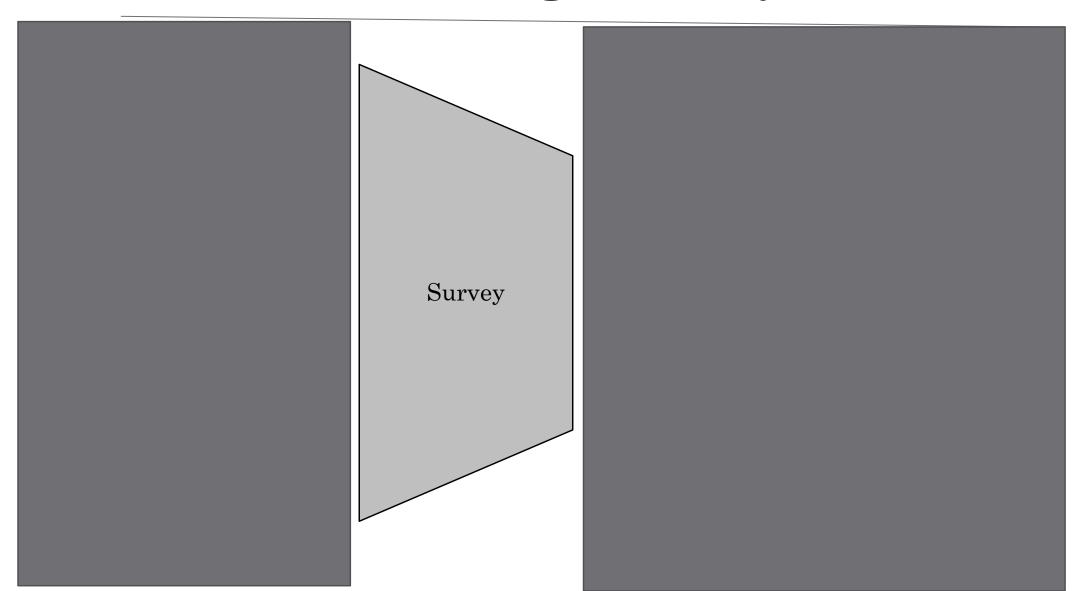


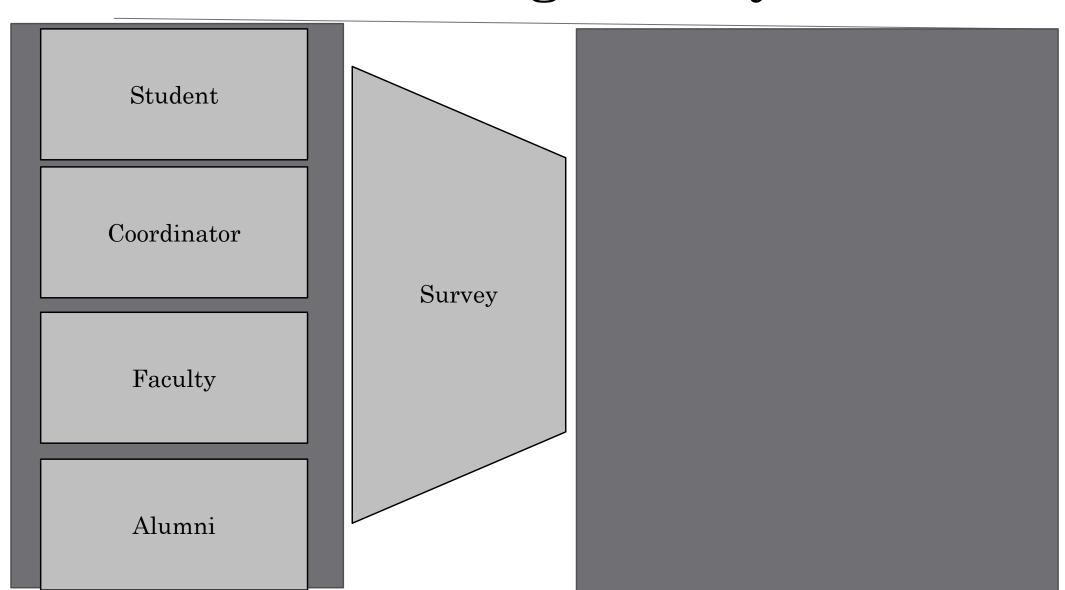


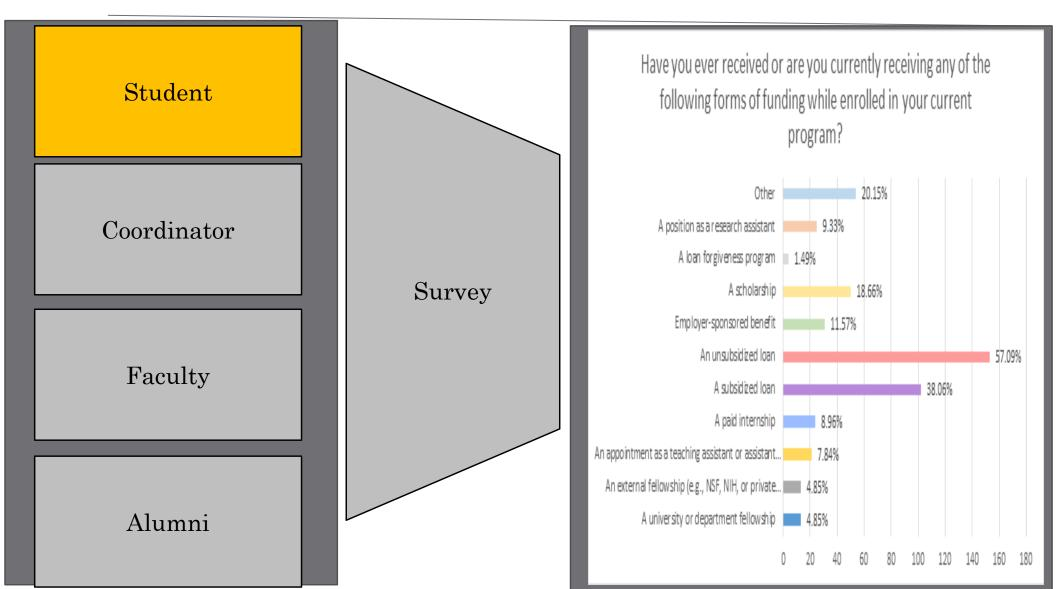


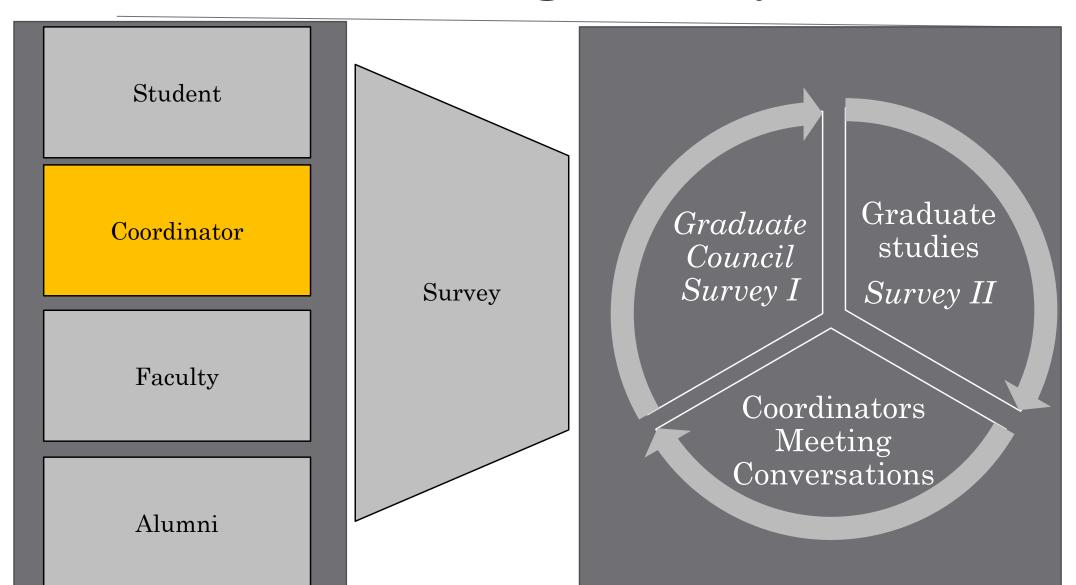


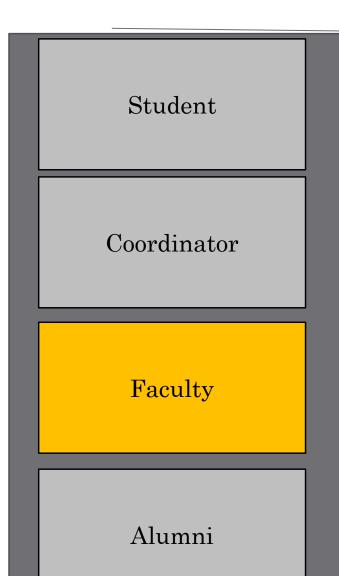









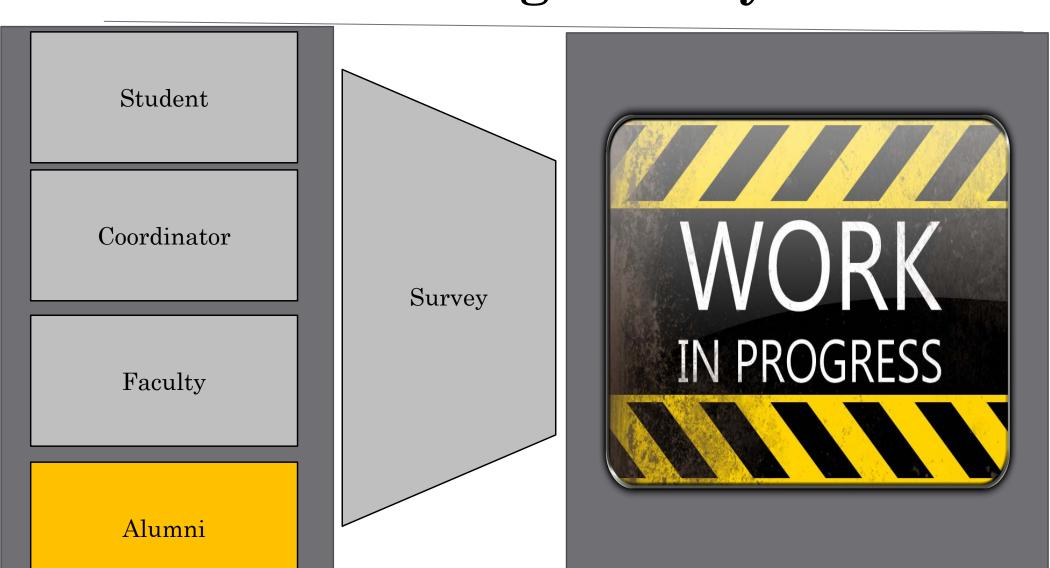





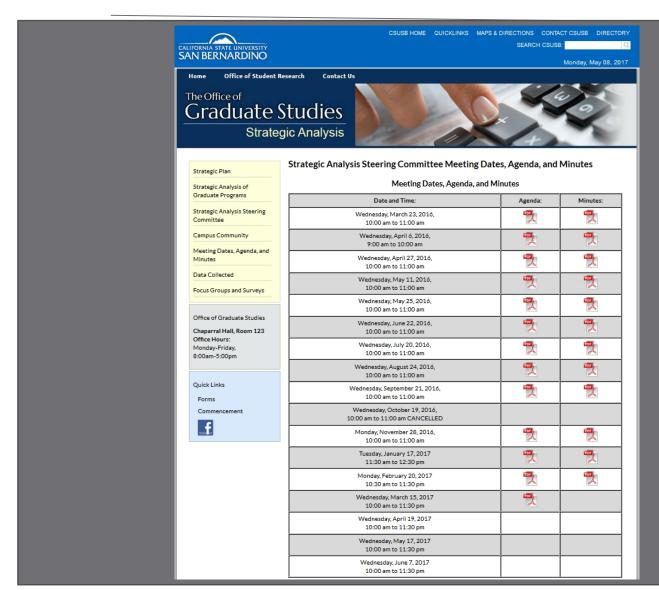


Two most important characteristics that	CA&L		CBPA		COE		CNS		CSBS		Total	
may contribute to graduate student success	N	%	N	%	N	%	N	%	N	%	N	%
Communication Skills	2	8.0%	6	27.3%	8	26.7%	3	8.3%	4	7.4%	23	13.8%
Critical Thinking	6	24.0%	7	31.8%	5	16.7%	12	33.3%	14	25.9%	44	26.3%
Ethics	0	0.0%	0	0.0%	0	0.0%	0	0.0%	0	0.0%	0	0.0%
Experience in the Field	1	4.0%	0	0.0%	1	3.3%	1	2.8%	0	0.0%	3	1.8%
Intellectual Curiosity	6	24.0%	3	13.6%	7	23.3%	11	30.6%	6	11.1%	33	19.8%
Motivation	5	20.0%	6	27.3%	7	23.3%	7	19.4%	19	35.2%	44	26.3%
Research Skills	5	20.0%	0	0.0%	2	6.7%	2	5.6%	11	20.4%	20	12.0%
Grand Total	25	100.0%	22	100.0%	30	100.0%	36	100.0%	54	100.0%	167	100.0%

What type of support would you like to receive?	N	%
Financial Support	12	20.3%
Reduced Courseload	3	5.1%
Release Time	19	32.2%
Student Assistants	10	16.9%
Time Recognition	4	6.8%
Other	11	18.6%
Grand Total	59	100.0%







Open Houses Open Forum Coordinator Meetings Conversations

Program Information

Requirements
Culminating Experience
WRGC
Appeals, Waivers ...

Self Studies

FAM 856.6

Market Demand

Program information & Self Study





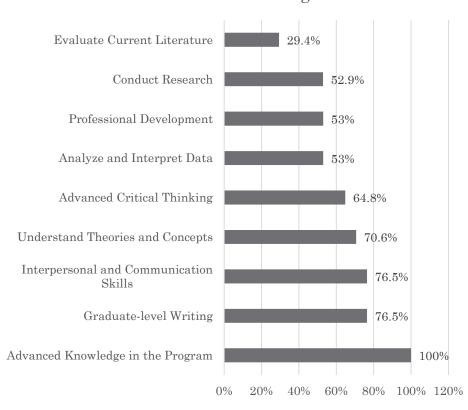
- Student Learning
 Outcomes (Assessment)
- Overview of Faculty
- Faculty
 Engagement/Research
 Projects
- Program Resources
- Program Capacity
- Grants and Fundraising
- Key Findings

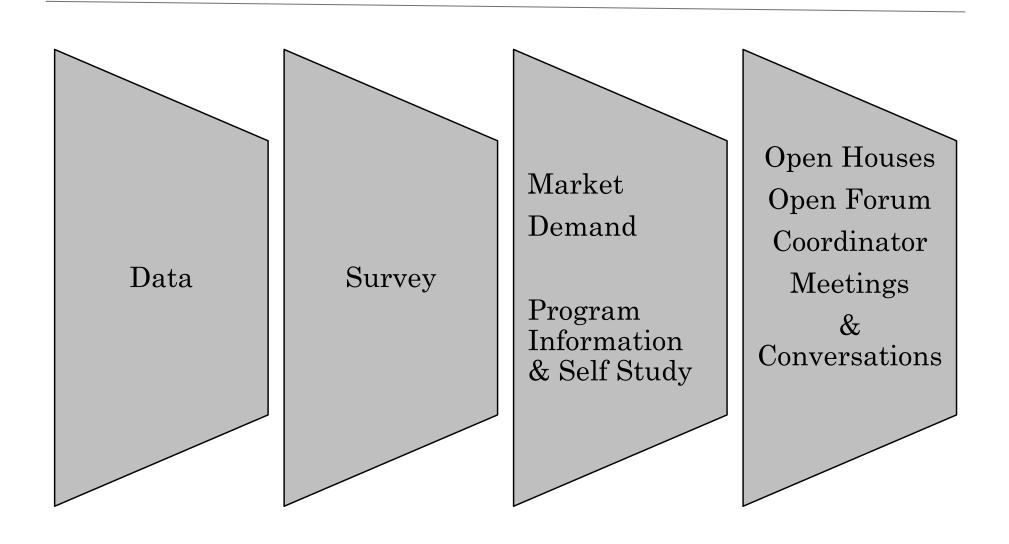
FAM 856.6

Data

- CA&L (4)
- CBPA (3)
- COE (9)
- CNS (6)
- CSBS (6)

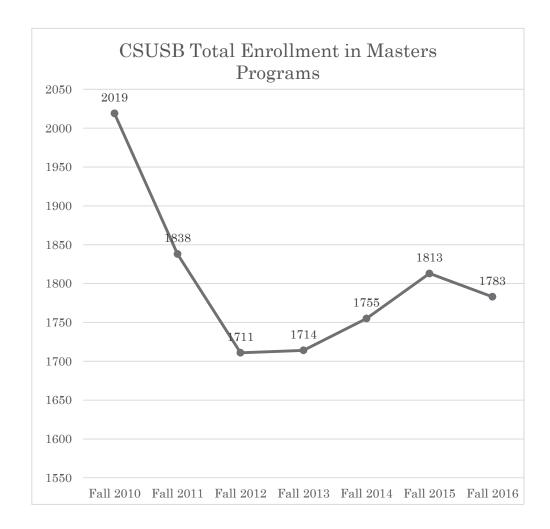
Common Student Learning Outcomes





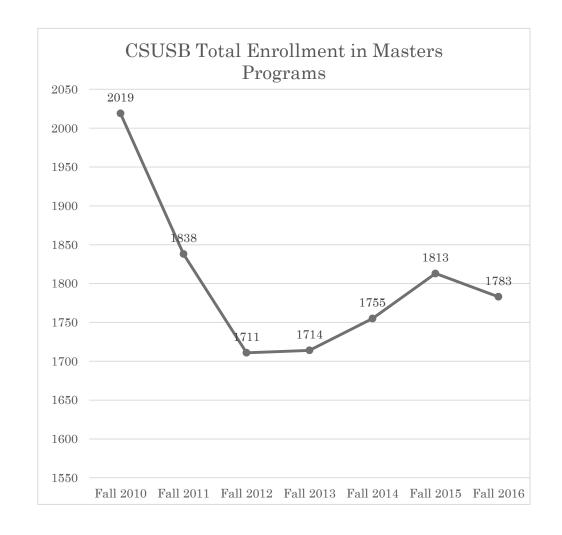
GOAL 1: DEVELOP A "RECRUITMENT TO GRADUATION" STRATEGY

- Strategy 1.1: Increase recruitment, retention, and graduation rate of excellent students
- Supporting Data: Data Analysis
- To compensate for the slow growth and eventual decline in applications, acceptance rates at CSUSB have increased and are higher than the national average (CGS data, 2014). In fall 2010, for example, the acceptance rate at CSUSB was 44.1%, compared to 41.9% nationally. In fall 2014, CSUSB's acceptance rate grew to 45.3%, while nationally, the acceptance rate fell to 39.6% (Strategic Analysis of CSUSB Graduate Programs).



GOAL 1: DEVELOP A "RECRUITMENT TO GRADUATION" STRATEGY

- Strategy 1.1: Increase recruitment, retention, and graduation rate of excellent students
- Supporting Data: Data Analysis
- To compensate for the slow growth and eventual decline in applications, acceptance rates at CSUSB have increased and are higher than the national average (CGS data, 2014). In fall 2010, for example, the acceptance rate at CSUSB was 44.1%, compared to 41.9% nationally. In fall 2014, CSUSB's acceptance rate grew to 45.3%, while nationally, the acceptance rate fell to 39.6% (Strategic Analysis of CSUSB Graduate Programs).




Supporting Data and Goal Development

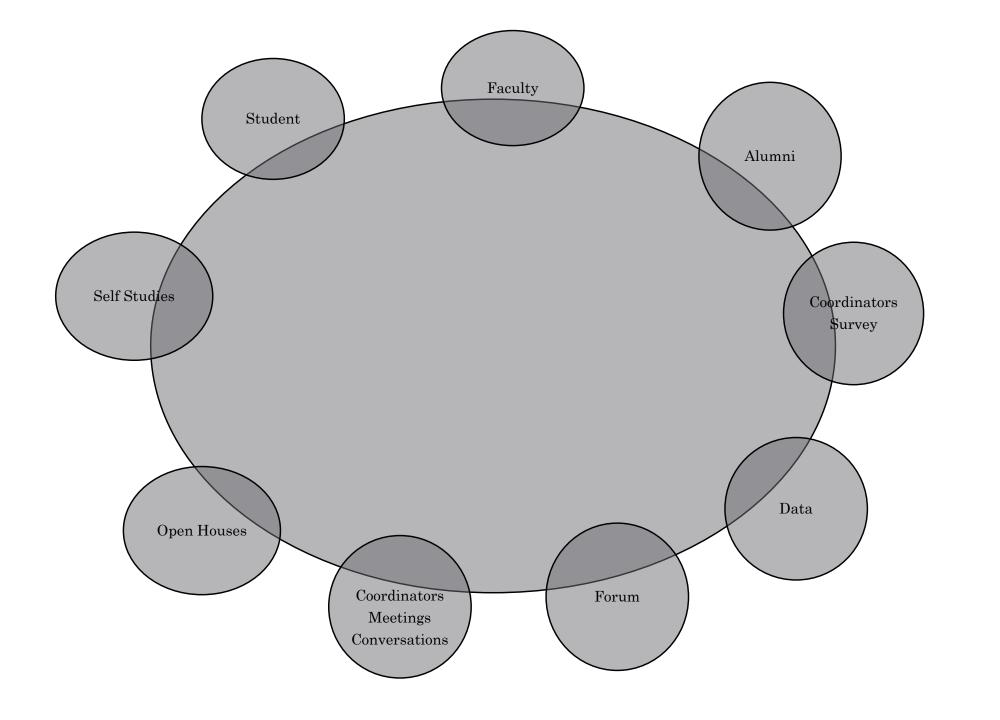
Supporting Data

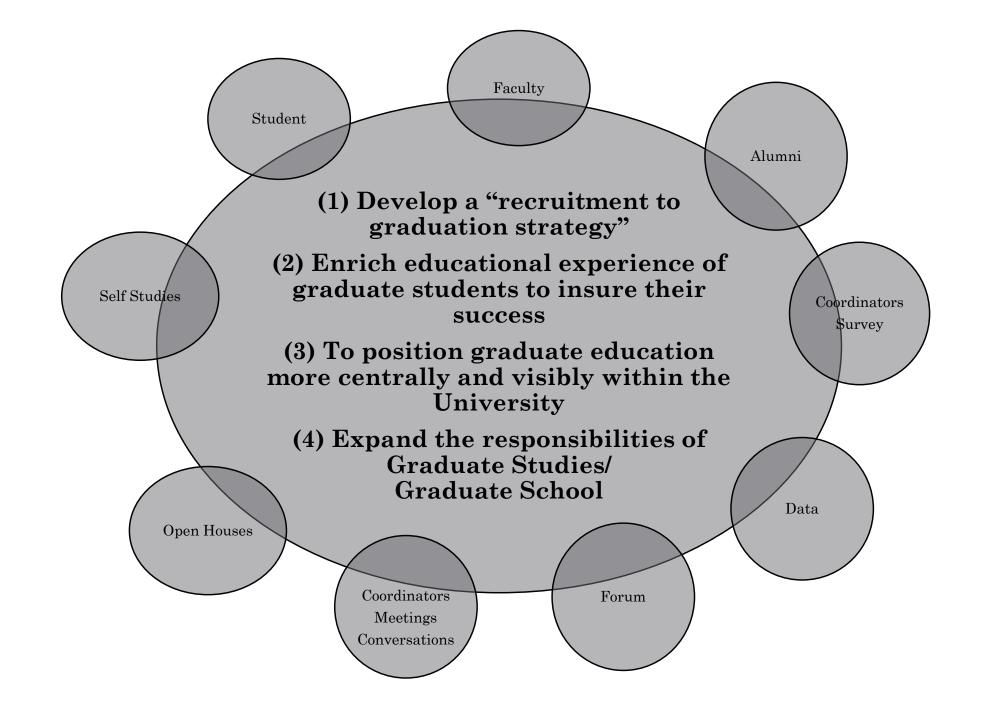
• The 2013-2014 Graduate Coordinator Survey, the majority of programs do not offer professional skills workshops, nor do they encourage students...

How strongly do you agree with the	CA&L	CBPA	COE	CNS	CSBS	Total
following statements regarding your	Respondents	Respondents	Respondents	Respondents	Respondents	Respondents
academic program?	(1-4)	(1-4)	(1-4)	(1-4)	(1-4)	(1-4)
My program has the level of academic rigor appropriate for a graduate program in my field	3.25 (20)	3.15 (88)	3.44 (81)	3.32 (19)	3.45 (92)	3.27 (324)
My program is providing me with the knowledge and skills I need to succeed in my field	3.37 (19)	3.24 (87)	3.46 (80)	3.53 (19)	3.46 (92)	3.38 (320)
My program challenges me to think in new and more complex ways about my field	3.47 (19)	3.27 (86)	3.55 (80)	3.47 (19)	3.64 (92)	3.48 (319)
Student Collaboration and teamwork are encouraged	3.26 (19)	3.38 (85)	3.46 (80)	3.37 (19)	3.37 (91)	3.38 (320)



Goal 2: Enrich
Educational
Experiences of
Graduate
Students to
Ensure their
Success





- Open Forum
- Individual Conversations

More Feedback

Circulate
Circulate
Circulate

Thank You

Francisca, Lynne, Shelby, Andrea, Laurie, Jonathan, Judy, Moni, Alexandru, Tomasz, Ahlam, Teresa, Wendy and Shadia