# **Informed Decision Making Conference**

# Moving from Data to Insight and on to Action

# **Roy Stripling**

Director, Student Success Dashboard Research Initiatives rstripling@calstate.edu

May 5, 2017

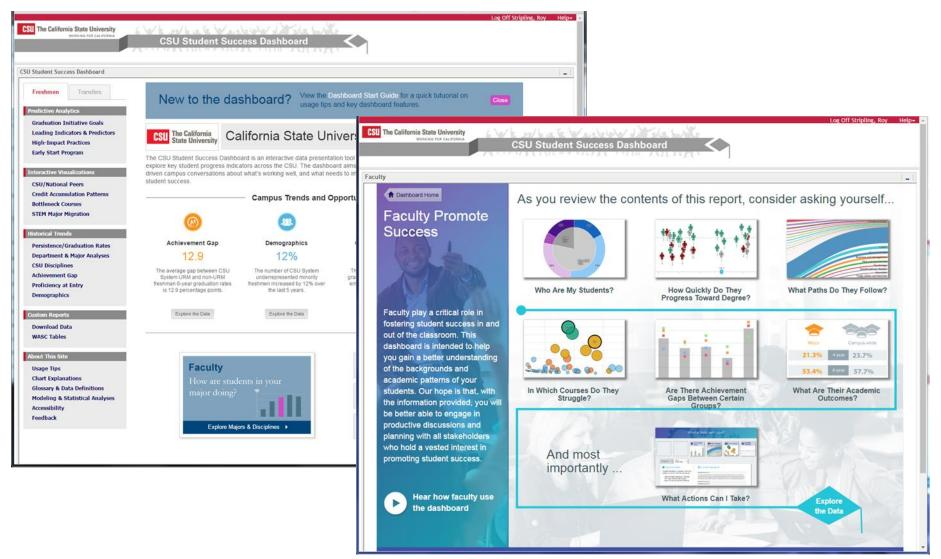
# **Graduation Initiative 2025**

## **Guiding Principles:**

- Sustain commitment to our high level of academic rigor
- Continue to provide access to opportunity
- Meet students where they are, while helping them to graduate in a timely manner
- Set goals that are ambitious, challenging, and realistic



### www.calstate.edu/dashboard



# <u>Live in Dashboard</u> Channel Islands

Chico

**Dominguez Hills** 

East Bay

**Fullerton** 

Long Beach

Los Angeles

Monterey Bay

Northridge

Pomona

San Diego

San Francisco

San Jose

Sonoma

**Stanislaus** 

## In Process

Bakersfield

Fresnot, consider asking yourself.

Humboldt

Maritime Academy

Sacramento

San Bernardino

San Luis Obispo

San Marcos




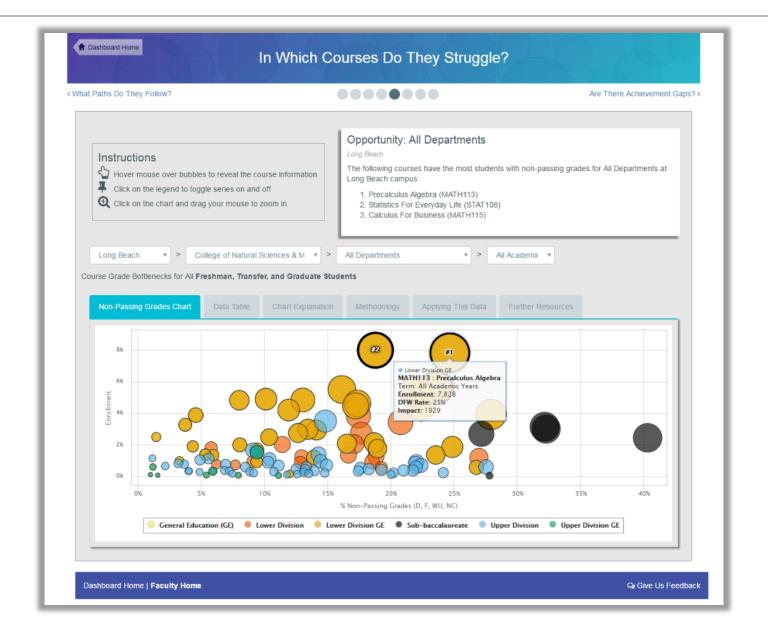
## **CSU Student Success**

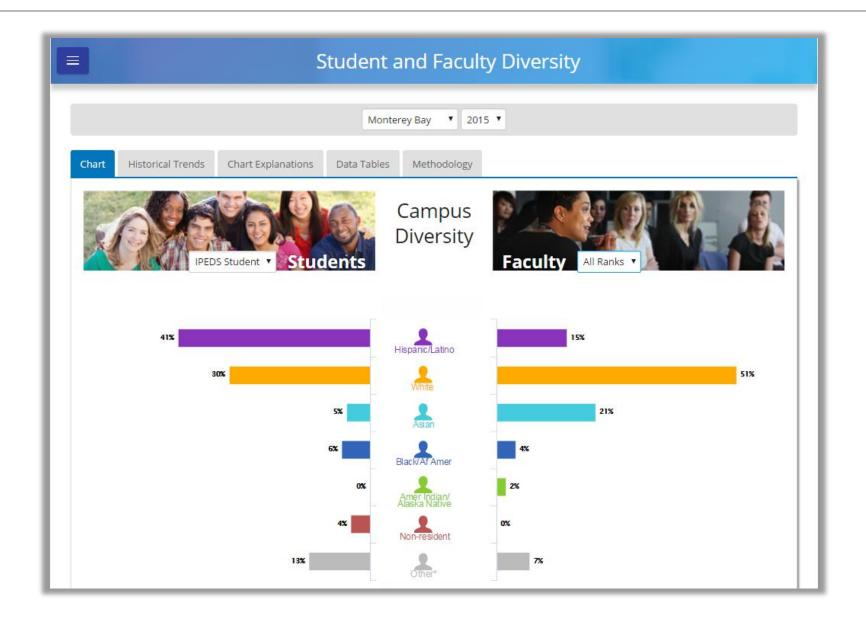
www.calstate.edu/dashboard

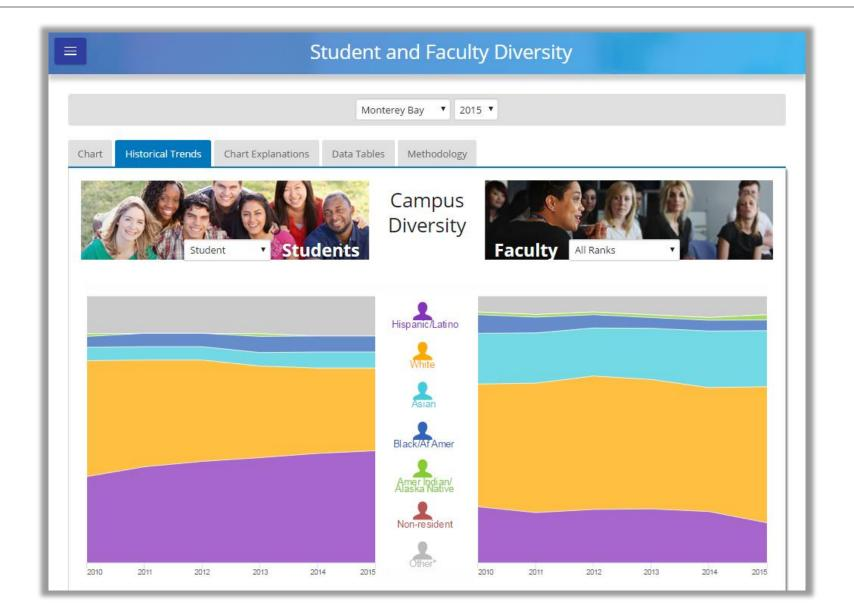


### www.calstate.edu/dashboard









# **Discussion**

- What experiences have you had using the CSU dashboard in driving evidence-based discussions?
- What role should the System play?
  - System Support?
  - CSU Dashboard?





The California State University High School Success

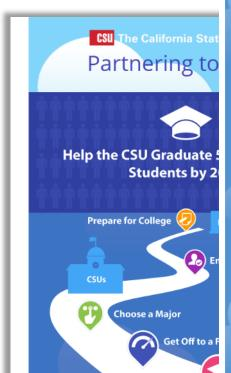
Partnering to Prepare Our Students for Success



Sack to Search

#### San Bernardino High

Quick Fact





#### **Prepare for College**

How many students completed the CSU math and English proficiency requirements before entry?



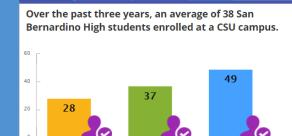
More Data

Over the past three years, 26% of CSU-bound San Bernardino High students were college-ready in English and math.



#### **Enroll at a CSU**

How many enrolled at a CSU





🔎 Giv

#### **Choose a Major**

How many students declared a major upon arrival at the CSU?

Quick Fact Over the past three years, an average of 89% of San



Bernardino High students declared a major at the time