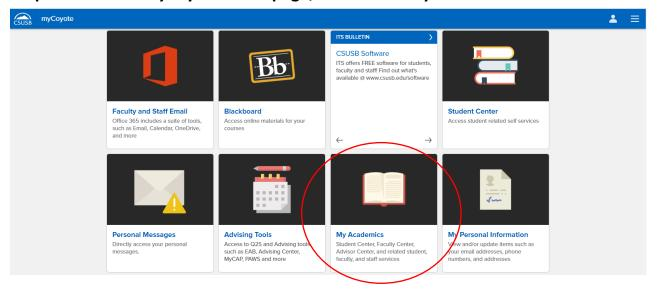
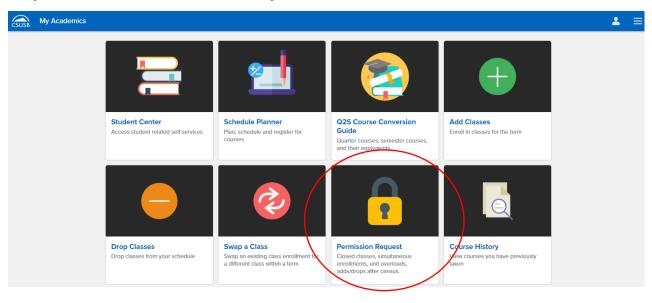
#### **Enrollment: Permission Request (Add) "How To" Guide**

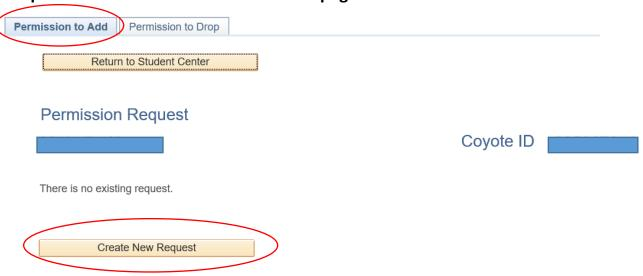
Step 1: From the myCoyote Homepage, select the "My Academics" tile.



Step 2: Select the "Permission Request" tile.



Step 3: Select the "Permission to Add" Tab. Then, select the "Create New Request" Icon to be directed to the next page.



Step 4: Read the eligible requests and requirements. Then, select "Next".

#### **Permissions**

## Permission to add a class is required for all of the following:

- Class is Full Approval from the class instructor and the department chair
  of the class is required for closed or full classes.
- Max Units Exceeded Course overloads will require the additional approval of the College Dean of your major.
- Time Conflicts Simultaneous Enrollments will require the approval from both class instructors and their department chairs.
- Requisites Not Met Approval from the class instructor is required.
- Department/Instructor Consent Required Approval from the department and/or instructor of the class is required.
- Add After Census Approval from the class instructor, department chair and college dean are required. Supporting documentation is required (PDF format is recommended).

# Please select "Next" to proceed. Back Next Submit

#### Step 5: Read the instruction before initiating your request.

#### Class Nbr (Number):

Enter the 5 digit class number or select "Class Search" to search for a class.

If you are using **Internet Explorer**, the Class Search page content may not load properly. For the best display and functionality of all features, we recommend using one of our supported browsers; **Microsoft Edge, Google Chrome or Firefox.** 

#### Permission(s) to Request:

Select the appropriate box or boxes for the type of permission you are requesting. For example, for "Class is Full" select the Closed Class box. You may select more than one box if required.

#### **Justification:**

Provide the reason for your request. Please be specific to avoid delays in reviewing your request.

For **Adds After Census**, additional supporting documentation is required. (PDF format is recommended).

Step 6: Confirm term of permission request. Then, enter the 5-digit class number in the "Class Nbr" field. To identify the 5-digit class number, select the "Class Schedule" link.

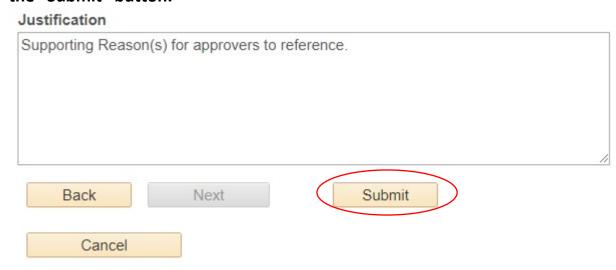


#### Step 7: Select the applicable permission related to the class

Permission(s) to Request		
Requisites	☐ Time Conflict	
Closed Class	Unit Load	
☐ Instructor/Dept	Consent	

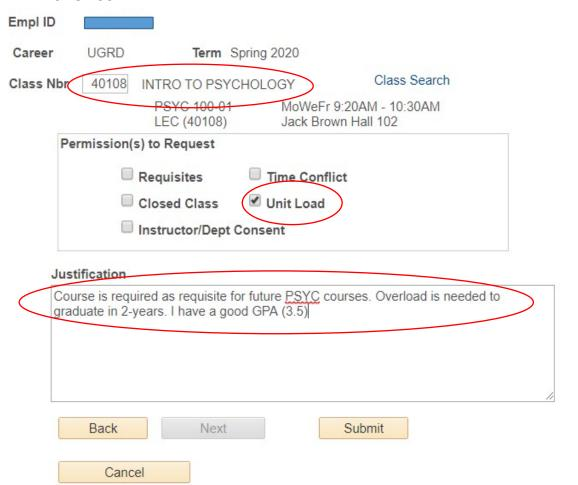
NOTE: For more information regarding the type of Permission Request(s), see the Office of the Registrar webpage for <u>Adding A Class</u>.

### Step 8: Indicate justification (reason) for the Permission Request. Then, select the "Submit" button.





In this example, we will request a "Unit Load" Permission Request for "PSYC 100"



Step 9: Read the submission confirmation message. To submit another Permission Request and/or view submitted requests, select the "Return to Permission Request Summary" link. To return to your Student Center, select the "Return to Student Center" link.

#### Your Request Has Been Submitted.

We have received your request for Permission to Enroll in a class that has additional restrictions (closed, pre-requisites, time conflict, department/instructor consent or unit overload). Please allow a minimum of 3-5 business days for processing. You may return to the Permission to Enroll summary page on myCoyote to view the status of this request. Additionally, an email notification to your CSUSB email account will be sent once the results of this request are available. Questions or further assistance can be emailed to <a href="mailto:registrationhelp@csusb.edu">registrationhelp@csusb.edu</a>.

Return to Permission Request Summary



Step 10: You can review the status of your submitted request(s) in the "Permission Request Summary" section. In addition, you will be notified (via Coyote E-Mail) if your request was "Denied" or "Approved".

Subject		View All 7 First 1-7 of 7		
	Catalog Nbr	Description	Status	View Detail
PSYC	100	INTRO TO PSYCHOLOGY	Pending	View Detail
PSYC	100	INTRO TO PSYCHOLOGY	Pending	View Detail
ACCT	315	ACCT INFO SYSTEMS & BUS ETHICS	Pending	View Detail
ACCT	315	ACCT INFO SYSTEMS & BUS ETHICS	Denied	View Detail
ART	223	ART HIST:RENAISSANCE-PRESENT	Approved	View Detail
BIOL	100	TOPICS IN BIOLOGY	Denied	View Detail
ACCT	211	INTRO ACCT I	Denied	View Detail

#### Note:

**Pending: Enrollment Request Pending Approval** 

Denied: Enrollment Request Denied – View Details for Reason

Approved: Enrollment Request Approved – Confirm enrollment via Class

Schedule