
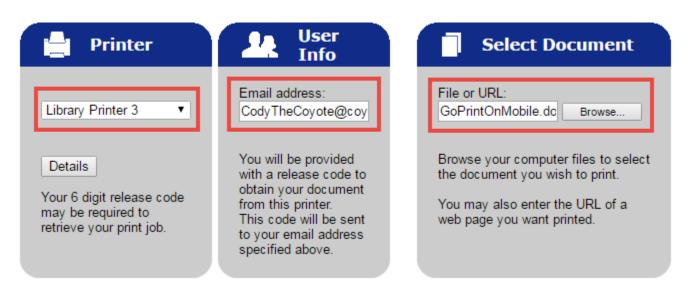
How to do Wireless Printing from laptop

1. Go to www.csusb.edu/printeron



2. Select the **Printer** you wish to print to, enter your **email address** and **upload** your file.



3. Click on the **Submit** button



Descripe vous requires

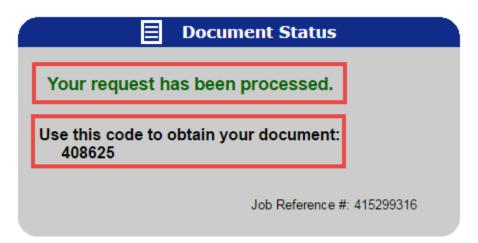
4. Enter in the amount of copies and pages you want to print



5. Click on the **Submit/Print** button



6. Confirm your request was **successfully Processed** and write down your unique **Release Code**.



7. Go to the printer selected, locate the nearest GoPrint Pay station, select your file via email address, use your unique Release Code, **pay** and collect your print job.