

Units < 6.1	Resident	NR Foreign	NR USA	Total
Undergrad	602	9	9	620
PostB	17	0	0	17
PostB Cr	35	0	0	35
Masters	325	15	7	347
Doctoral	29	0	0	29
Total	1008	24	16	1048

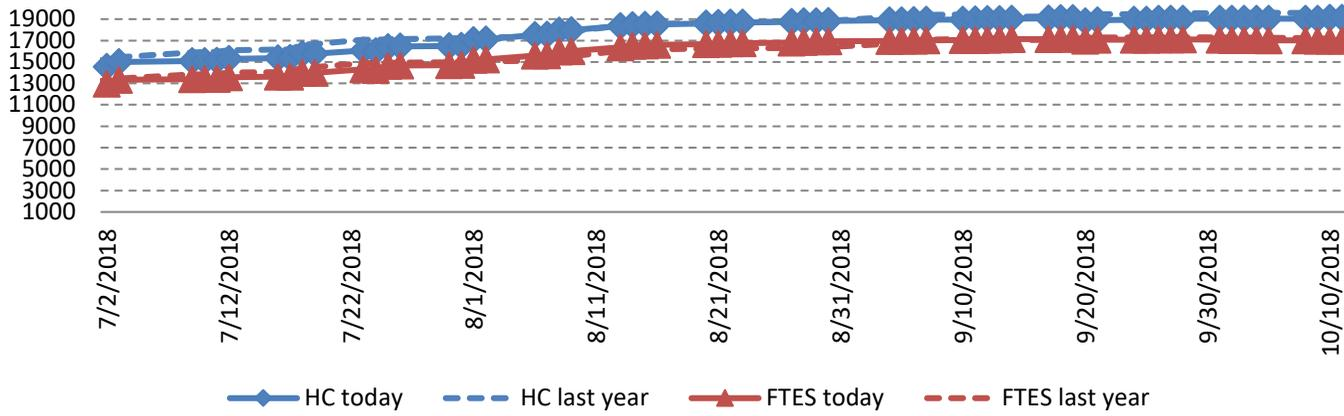
Units > 6.0	Resident	NR Foreign	NR USA	Total
Undergrad	16590	593	65	17248
PostB	24	3	0	27
PostB Cr	281	0	3	284
Masters	1201	121	15	1337
Doctoral	37	2	0	39
Total	18133	719	83	18935

10/11/2018

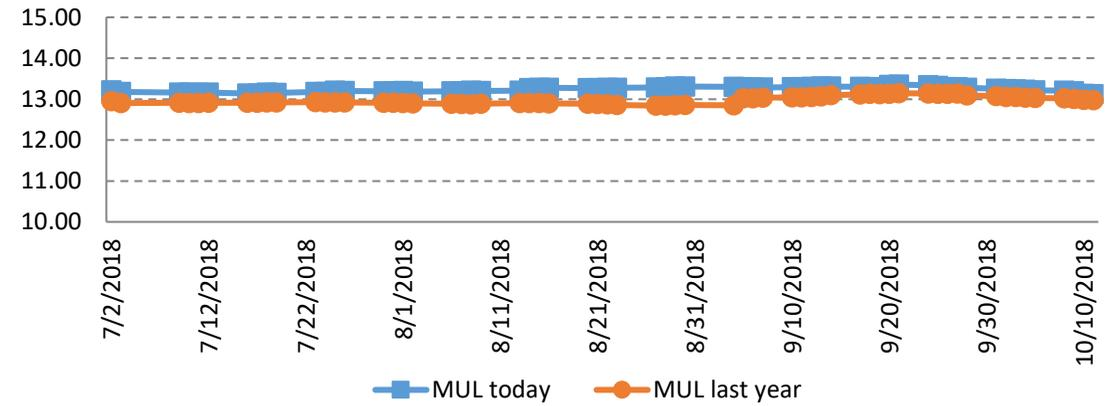
-1 Days to Fall 2018 Census on:

10/10/2018

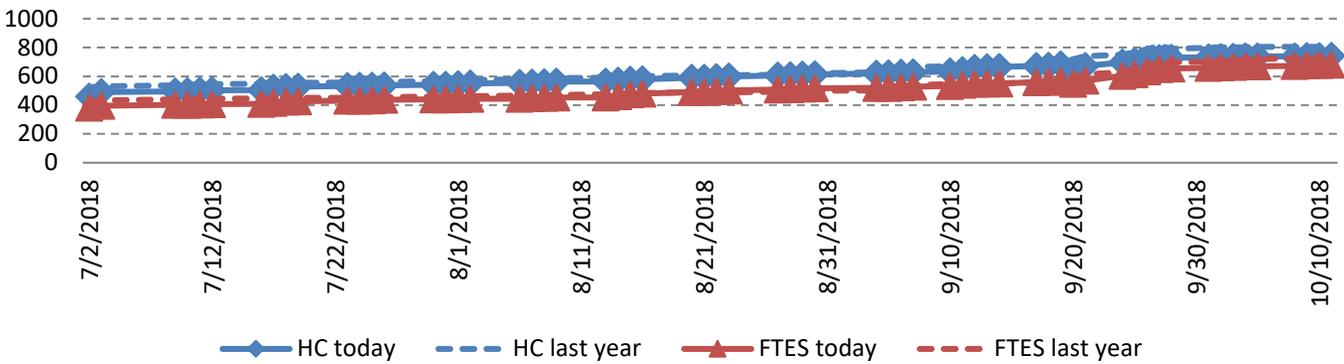
Resident Headcount & FTE



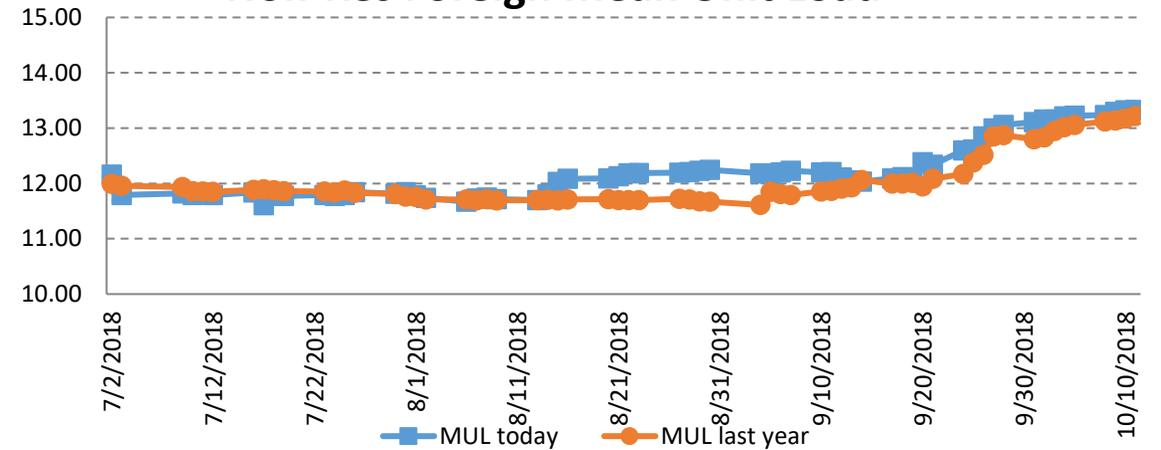
Resident Mean Unit Load



Non-Res Foreign Headcount & FTE



Non-Res Foreign Mean Unit Load



Comparing 07/17/2017 to 07/16/2018 86 Days to Fall 2018 Census on: 10/10/2018

Table with columns for Student Categories (New Students, Continue/Return, FTES All Students, Mean Unit Load, FTES College of Disc), Academic Year, and various metrics (2017, 2018, Trgt, Trgt Δ, Trgt % Δ, N Δ, % Δ).

Table with columns for FTES (College Year, 2013-14 Actual, 2014-15 Actual, 2015-16 Actual, 2016-17 Actual, 2017-18 Actual, 2018-19 Projection, 2018-19 Actual Today, %Δ Actual/Proj 2018-19), Resident, Non-Resident Foreign, Non-Resident USA, and Total.

Note: Math 075 and USTD courses are reported under UNV. Course sections 40-49 are reported under PDC. International Program (IP) students are included. CEL students or those studying abroad (ISA) are excluded.

Comparing 07/10/2017 to 07/09/2018 93 Days to Fall 2018 Census on: 10/10/2018 Resident

Table with columns for Student Type (New Students, Continue/Return), Year (2017, 2018), and various metrics (Trqt, Trqt Δ, Trqt % Δ, N Δ, % Δ) for Resident, Non-Resident Foreign, Non-Resident USA, and Total categories.

Table with columns for Student Type (Continue/Return), Year (2017, 2018), and various metrics (Trqt, Trqt Δ, Trqt % Δ, N Δ, % Δ) for Resident, Non-Resident Foreign, Non-Resident USA, and Total categories.

Summary table with columns for Year (2017, 2018) and various metrics (Trqt, Trqt Δ, Trqt % Δ, N Δ, % Δ) for Resident, Non-Resident Foreign, Non-Resident USA, and Total categories.

Table with columns for Student Type (FTES All Students), Year (2017, 2018), and various metrics (Trqt, Trqt Δ, Trqt % Δ, N Δ, % Δ) for Resident, Non-Resident Foreign, Non-Resident USA, and Total categories.

Table with columns for Student Type (Mean Unit Load), Year (2017, 2018), and various metrics (Trqt, Trqt Δ, Trqt % Δ, N Δ, % Δ) for Resident, Non-Resident Foreign, Non-Resident USA, and Total categories.

Table with columns for Student Type (FTES College of Disc), Year (2017, 2018), and various metrics (Trqt, Trqt Δ, Trqt % Δ, N Δ, % Δ) for Resident, Non-Resident Foreign, Non-Resident USA, and Total categories.

Table with columns for Student Type (FTES College Year), Year (2017, 2018), and various metrics (Trqt, Trqt Δ, Trqt % Δ, N Δ, % Δ) for Resident, Non-Resident Foreign, Non-Resident USA, and Total categories.

Targeted FTES change does not take into account potential academic disqualifications. Projections are from the Cohort Model FTES projections and subject to revision in order to yield an improved model. Note: Math 075 and USTD courses are reported under UNV. Course sections 40-49 are reported under PDC. International Program (IP) students are included. CEL students or those studying abroad (ISA) are excluded.

